

Data Sheet

PLUS+1® Expansion Module IOX012-010



Mobile Machine Management

The IOX012-010 input/output (I/O) expansion module is an element of the flexible, powerful and expandable PLUS+1 family of mobile machine management products. Expansion modules provide cost-effective additional I/O to mobile machine control systems.

Product Highlights

Expansion modules are associated with a PLUS+1 controller. PLUS+1 GUIDE (Graphical User Integrated Development Environment) applications running in the controller read inputs from and write outputs to expansion module pins as if the pins are physically located on the controller. Pin properties are configured in the controller's GUIDE application.

PLUS+1 compliance eliminates need for the system designer to write CAN transmit and receive messages in both the controller and associated expansion modules.

Application Development

Users configure expansion modules using PLUS+1 GUIDE. This Microsoft® Windows®-based development environment features a user-friendly, field proven, icon-based graphical programming tool, application downloader, and service/diagnostic tool.

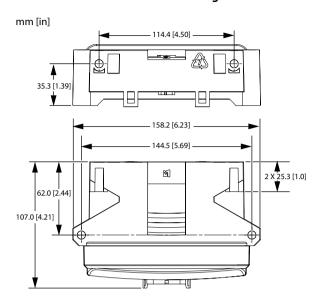
Features

- 12 pin Deutsch® DTM connector
- 4 inputs
 - (3) universal (DIN/AIN/FreqIN) that are user-defined as either:
 Analog: with configurable ranges
 0 to 5.25 Vdc (with over range protection) or 0 to 36 Vdc;
 Digital: pull up (5 Vdc) or pull down (0 Vdc);
 Frequency (timing): 1 Hz to 10 kHz
 - (1) fixed range analog (AIN/CAN shield)
 0 to 5.25 Vdc or CAN shield pin
- 2 outputs
 - (2) universal (PWMOUT/DOUT/PVGOUT) that are user-defined as either: Digital: (3 A), configurable as a source or sink.
 - *PWM*: (30 to 4000 Hz) configurable as open or closed loop with current control; *Analog voltage*: open loop PWM at 4000 Hz.
 - Any PWMOUT/DOUT/PVGOUT can be used to provide reference power to one PVG valve.

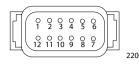
- 9 to 36 Vdc power supply, monitored internally
- 1 CAN 2.0B port, the fixed range analog input can be configured as the shield pin
- Power supply for external sensors rated at 5 Vdc to 100 mA and regulated internally
- 3 mounting alternatives: stack, end, or side
- CE compliant



IOX012-010 Dimensions and Pin Assignments



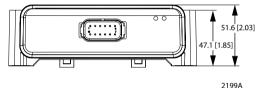




Pin	Controller function
C1-P1	Power ground -
C1-P2	Power supply +
C1-P3	CAN +
C1-P4	CAN -
C1-P5	AIN/CAN shield
C1-P6	5 Vdc sensor power +
C1-P7	Sensor power ground -
C1-P8	DIN/AIN/FreqIN
C1-P9	DIN/AIN/FreqIN
C1-P10	DIN/AIN/FreqIN
C1-P11	PWMOUT/DOUT/PVGOUT
C1-P12	PWMOUT/DOUT/PVGOUT

Use care when wiring mating connector.

Above pinouts are for device pins.



Caution

This device is not field serviceable. Opening the device housing will void the warranty.

Specifications

Product Parameters

Troduct rarameters				
Supply voltage	9 to 36 Vdc			
Operating temperature (ambient)	-40°C to 70°C [-40°F to 158°F]			
Storage temperature	-40°C to 85°C [-40°F to 185°F]			
Programming temperature	0°C to 70°C [32°F to 158°F]			
IP rating (with mating connector attached)	IP 67			
EMI/ RFI rating	100 V/m			
Weight	0.34 kg [0.75 lb]			
Vibration	IEC 60068-2-64			
Shock	IEC 60068-2-27 test Ea			
Maximum current, sourcing	8 A			
Maximum current, sinking	8 A			

Ordering Information

Related product	Danfoss material number	
CG150 CAN/USB Gateway	10104136	
Deutsch® mating connector bag assembly	10102025 (16 to 20 AWG)	10100944 (20 to 24 AWG)
PLUS+1 GUIDE single user license	10101000	

Comprehensive technical information: PLUS+1 Controller Family Technical Information, **520L0719**;

PLUS+1 Compliant IOX012-010 Function Block User Manual, **11063394**Danfoss product literature on line at: www.danfoss.com

Danfoss Power Solutions (US) Company 2800 East 13th Street Ames, IA 50010, USA Phone: +1 515 239 6000 Danfoss Power Solutions GmbH & Co. OHG Krokamp 35 D-24539 Neumünster, Germany Phone: +49 4321 871 0 **Danfoss Power Solutions ApS**Nordborgvej 81
DK-6430 Nordborg, Denmark
Phone: +45 7488 2222

Danfoss Power Solutions Trading (Shanghai) Co. Ltd. Building #22, No. 1000 Jin Hai Rd Jin Qiao, Pudong New District Shanghai, China 201206 Phone: +86 21 3418 5200

Danfoss can accept no responsibility for possible errors in catalogues, brochures and other printed material. Danfoss reserves the right to alter its products without notice. This also applies to products already on order provided that such alterations can be made without changes being necessary in specifications already agreed.

All trademarks in this material are property of the respective companies. Danfoss and the Danfoss logotype are trademarks of Danfoss A/S. All rights reserved.