TOSHIBA Photocoupler Photorelay

TLP222G, TLP222G-2

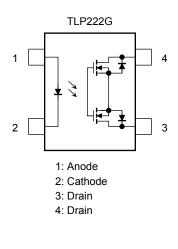
Cordless Telephones PBX Modems

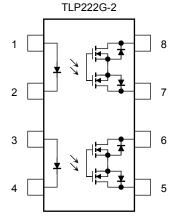
The Toshiba TLP222G series consist of a gallium arsenide infrared emitting diode optically coupled to a photo-MOSFET in a DIP package.

The TLP222G series are a bi-directional switch, which can replace mechanical relays in many applications.

- TLP222G: 4-pin DIP (DIP4), 1-channel type (1-form-A)
- TLP222G-2: 8-pin DIP (DIP8), 2-channel type (2-form-A)
- Peak Off-state voltage: 350 V (min)
- Trigger LED current: 3 mA (max)
- On-state current: 120 mA (max)
- On-state resistance: 35Ω (max, t < 1 s)
- On-state resistance: 50 Ω (max, continuous)
- Isolation voltage: 2500 Vrms (min)
- BSI approved: BS EN60065:2002, certificate no.8773 BS EN60950-1:2002, certificate no.8774

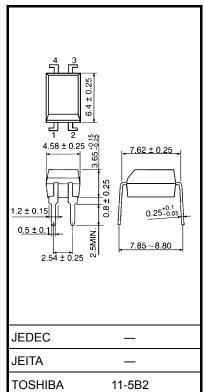
Pin Configuration (top view)



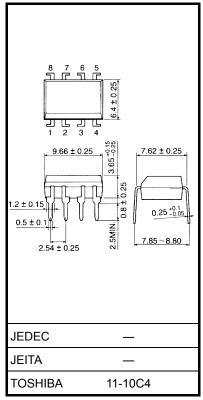


1, 3	3 : Anode
2, 4	1 : Cathode
5	: Drain D1
6	: Drain D2
7	Drain D2

7 : Drain D3 8 : Drain D4



Weight: 0.26 g (typ.)



Weight: 0.54 g (typ.)

Unit: mm

Absolute Maximum Rating (Ta = 25°C)

	Cha	racteristics		Symbol	Rating	Unit
	Forward curr	rent		lF	50	mA
	Forward curr	ent derating (Ta ≧ 25°C)	∆I _F /°C	-0.5	mA/°C
LED	Peak forward (100 μs puls			IFP	1	А
	Reverse volt	age		V _R	5	V
	Junction tem	perature		Tj	125	°C
	Off-state out	put terminal v	oltage	V _{OFF}	350	V
		TLP222G				
	On-state current	TLP222G-2	One channel operation	I _{ON}	120	mA
			Two channel operations (Note 1)	-ON	120	
Detector		TLP222G				
	On-state current derating (Ta≧25°C)		One channel operation	∆l _{ON} /°C	-1.2	mA/°C
		TLP222G-2	Two channel operations (Note 1)			
	Junction tem	perature		Тј	125	°C
Storage to	Storage temperature range				-55 to 125	°C
Operating	g temperature	range		T _{stg} T _{opr}	-40 to 85	°C
Lead sold	lering tempera	ature (10 s)		T _{sol}	260	°C
Isolation	voltage (AC, 1	l min, R.H. ≦ (60%) (Note 2)	BVS	2500	Vrms

Note: Using continuously under heavy loads (e.g. the application of high temperature/current/voltage and the significant change in temperature, etc.) may cause this product to decrease in the reliability significantly even if the operating conditions (i.e. operating temperature/current/voltage, etc.) are within the absolute maximum ratings.

Please design the appropriate reliability upon reviewing the Toshiba Semiconductor Reliability Handbook ("Handling Precautions"/"Derating Concept and Methods") and individual reliability data (i.e. reliability test report and estimated failure rate, etc).

- Note 1: Two channels operating simultaneously.
- Note 2: Device considered a two-terminal device: LED side pins shorted together and detector side pins shorted together.

Recommended Operating Conditions

Characteristics	Symbol	Min	Тур.	Max	Unit
Supply voltage	V _{DD}	—	—	280	V
Forward current	١ _F	5	7.5	25	mA
On-state current	I _{ON}	_	_	100	mA
Operating temperature	T _{opr}	-20	_	65	°C

Note: Recommended operating conditions are given as a design guideline to obtain expected performance of the device. Additionally, each item is an independent guideline respectively. In developing designs using this product, please confirm specified characteristics shown in this document.

Electrica	Characteristics	(Ta = 25°C)
-----------	-----------------	-------------

	Characteristics	Symbol	Test Condition	Min	Тур.	Max	Unit
	Forward voltage	V _F	$I_F = 10 \text{ mA}$	1.0	1.15	1.3	V
LED	Reverse current	I _R	$V_R = 5 V$	_	_	10	μA
	Capacitance	CT	V = 0, f = 1 MHz	_	30	_	рF
Detector	Off-state current	IOFF	V _{OFF} = 350 V	_	_	1	μA
Delector	Capacitance	COFF	V = 0, f = 1 MHz	_	30	_	pF

Coupled Electrical Characteristics (Ta = 25°C)

Characteristics	Symbol	Test Condition	Min	Тур.	Max	Unit
Trigger LED current	I _{FT}	I _{ON} = 120 mA	_	1	3	mA
Return LED current	I _{FC}	I _{OFF} = 100 μA	0.1	_	_	mA
On-state resistance	R _{ON}	I_{ON} = 120 mA, I_F = 5 mA, t < 1 s	_	25	35	Ω
		$I_{ON} = 120$ mA, $I_F = 5$ mA, continuous		35	50	

Isolation Characteristics (Ta = 25°C)

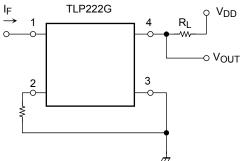
Characteristics	Symbol	Test Condition	Min	Тур.	Max	Unit
Capacitance input to output	CS	$V_{S} = 0 V, f = 1 MHz$	—	0.8	—	pF
Isolation resistance	R _S	$V_S = 500 \text{ V}, \text{ R.H.} \leq 60\%$	5×10^{10}	10 ¹⁴	_	Ω
Isolation voltage		AC, 1 min	2500	_	_	Vrms
		AC, 1 s, in oil		5000	_	
		DC, 1 min, in oil	—	5000	_	Vdc

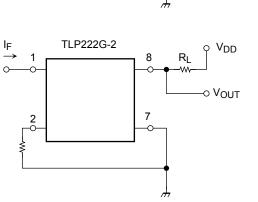
Switching Characteristics (Ta = 25°C)

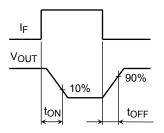
Characteristics	Symbol	Test Condition	Min	Тур.	Max	Unit
Turn-on time	t _{ON}	R _L = 200 Ω	-	0.3	1	ms
Turn-off time	tOFF	$V_{DD} = 20 \text{ V}, \text{ I}_{\text{F}} = 5 \text{ mA}$ (Note 3)	0.1	1	1115

Note 3: Switching time test circuit

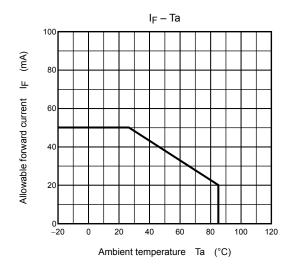
0

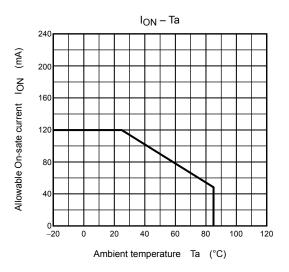


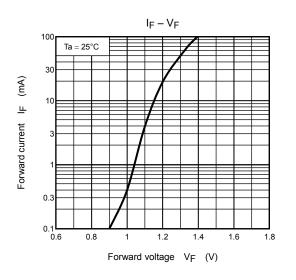


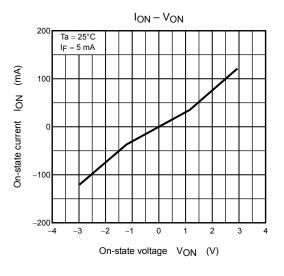


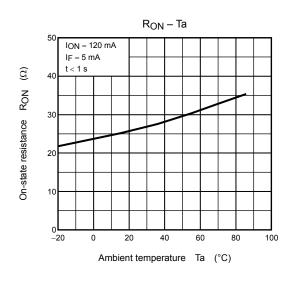
TOSHIBA

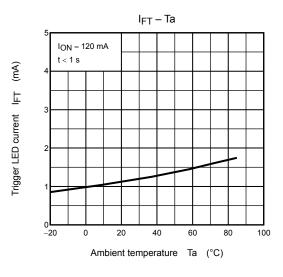




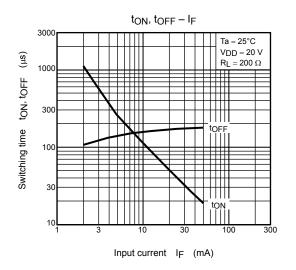


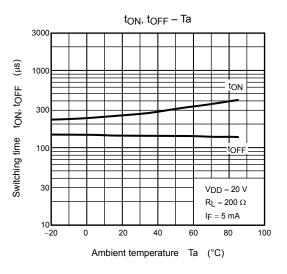


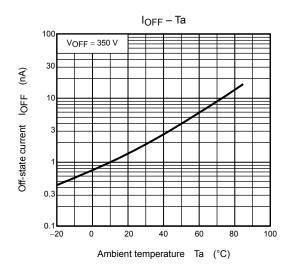




TOSHIBA







RESTRICTIONS ON PRODUCT USE

- Toshiba Corporation, and its subsidiaries and affiliates (collectively "TOSHIBA"), reserve the right to make changes to the information in this document, and related hardware, software and systems (collectively "Product") without notice.
- This document and any information herein may not be reproduced without prior written permission from TOSHIBA. Even with TOSHIBA's written permission, reproduction is permissible only if reproduction is without alteration/omission.
- Though TOSHIBA works continually to improve Product's quality and reliability, Product can malfunction or fail. Customers are responsible for complying with safety standards and for providing adequate designs and safeguards for their hardware, software and systems which minimize risk and avoid situations in which a malfunction or failure of Product could cause loss of human life, bodily injury or damage to property, including data loss or corruption. Before creating and producing designs and using, customers must also refer to and comply with (a) the latest versions of all relevant TOSHIBA information, including without limitation, this document, the specifications, the data sheets and application notes for Product and the precautions and conditions set forth in the "TOSHIBA Semiconductor Reliability Handbook" and (b) the instructions for the application that Product will be used with or for. Customers are solely responsible for all aspects of their own product design or applications, including but not limited to (a) determining the appropriateness of the use of this Product in such design or applications; (b) evaluating and determining the applicability of any information contained in this document, or in charts, diagrams, programs, algorithms, sample application circuits, or any other referenced documents; and (c) validating all operating parameters for such designs and applications. TOSHIBA ASSUMES NO LIABILITY FOR CUSTOMERS' PRODUCT DESIGN OR APPLICATIONS.
- Product is intended for use in general electronics applications (e.g., computers, personal equipment, office equipment, measuring equipment, industrial robots and home electronics appliances) or for specific applications as expressly stated in this document. Product is neither intended nor warranted for use in equipment or systems that require extraordinarily high levels of quality and/or reliability and/or a malfunction or failure of which may cause loss of human life, bodily injury, serious property damage or serious public impact ("Unintended Use"). Unintended Use includes, without limitation, equipment used in nuclear facilities, equipment used in the aerospace industry, medical equipment, equipment used for automobiles, trains, ships and other transportation, traffic signaling equipment, equipment used to control combustions or explosions, safety devices, elevators and escalators, devices related to electric power, and equipment used in finance-related fields. Do not use Product for Unintended Use unless specifically permitted in this document.
- Do not disassemble, analyze, reverse-engineer, alter, modify, translate or copy Product, whether in whole or in part.
- Product shall not be used for or incorporated into any products or systems whose manufacture, use, or sale is prohibited under any applicable laws or regulations.
- The information contained herein is presented only as guidance for Product use. No responsibility is assumed by TOSHIBA for any infringement of patents or any other intellectual property rights of third parties that may result from the use of Product. No license to any intellectual property right is granted by this document, whether express or implied, by estoppel or otherwise.
- ABSENT A WRITTEN SIGNED AGREEMENT, EXCEPT AS PROVIDED IN THE RELEVANT TERMS AND CONDITIONS OF SALE FOR PRODUCT, AND TO THE MAXIMUM EXTENT ALLOWABLE BY LAW, TOSHIBA (1) ASSUMES NO LIABILITY WHATSOEVER, INCLUDING WITHOUT LIMITATION, INDIRECT, CONSEQUENTIAL, SPECIAL, OR INCIDENTAL DAMAGES OR LOSS, INCLUDING WITHOUT LIMITATION, LOSS OF PROFITS, LOSS OF OPPORTUNITIES, BUSINESS INTERRUPTION AND LOSS OF DATA, AND (2) DISCLAIMS ANY AND ALL EXPRESS OR IMPLIED WARRANTIES AND CONDITIONS RELATED TO SALE, USE OF PRODUCT, OR INFORMATION, INCLUDING WARRANTIES OR CONDITIONS OF MERCHANTABILITY, FITNESS FOR A PARTICULAR PURPOSE, ACCURACY OF INFORMATION, OR NONINFRINGEMENT.
- GaAs (Gallium Arsenide) is used in Product. GaAs is harmful to humans if consumed or absorbed, whether in the form of dust or vapor. Handle with care and do not break, cut, crush, grind, dissolve chemically or otherwise expose GaAs in Product.
- Do not use or otherwise make available Product or related software or technology for any military purposes, including without
 limitation, for the design, development, use, stockpiling or manufacturing of nuclear, chemical, or biological weapons or missile
 technology products (mass destruction weapons). Product and related software and technology may be controlled under the
 Japanese Foreign Exchange and Foreign Trade Law and the U.S. Export Administration Regulations. Export and re-export of Product
 or related software or technology are strictly prohibited except in compliance with all applicable export laws and regulations.
- Please contact your TOSHIBA sales representative for details as to environmental matters such as the RoHS compatibility of Product. Please use Product in compliance with all applicable laws and regulations that regulate the inclusion or use of controlled substances, including without limitation, the EU RoHS Directive. TOSHIBA assumes no liability for damages or losses occurring as a result of noncompliance with applicable laws and regulations.

Mouser Electronics

Authorized Distributor

Click to View Pricing, Inventory, Delivery & Lifecycle Information:

Toshiba:

TLP222G-2(F) TLP222G(F) TLP222G(TP1,F)